

ACC Limited Registered Office Cement House 121, Maharshi Karve Road Mumbai - 400 020, India

CIN: L26940MH1936PLC002515

Phone: +91 22 41593321 Fax: +91 22 6631 7458 www.acclimited.com

CIN: L26940MH1936PLC002515

No. ACC/ Sec./SE/22/010 February 09, 2022

National Stock Exchange of India Limited Exchange Plaza, 5th Floor

Plot No.C/1, G Block, Bandra Kurla Complex, Bandra (East), Mumbai 400 051

Scrip Code: ACC

Dear Sir/Madam,

Sub: Regulation 30 of SEBI (Listing Obligations & Disclosure Requirements) Regulations, 2015 – Investor Presentation

BSE Limited

Department

Corporate Relations

Mumbai 400 001

Scrip Code: 500410

P.J. Towers, Dalal Street

In terms of the SEBI (Listing Obligations and Disclosure Requirements) Regulations, 2015 and other applicable provisions, please find enclosed the Investor Presentation-2021.

The said presentation will also be uploaded on the Company's website at www.acclimited.com.

You are requested to take note of the same.

Yours Sincerely For **ACC Limited**

Rajiv Choubey Chief Legal Officer & Company Secretary ACS-13063

Encl.: as above

CHANGE THE STORY



Two cement giants join hands to produce their strongest product yet.

Bubbles.



Revolutionary bubble barrier technology that removes plastic and revives the Yamuna.

INVESTOR PRESENTATION

February 2022

Q4 & Year 2021

STOCK CODE

BSE: 500410 | NSE: ACC | Reuters: ACC.NS | Bloomberg: ACC:IN

Safe Harbour Statement

This presentation has been prepared by the Company based on information and data which the Company considers reliable, but the Company makes no representation or warranty, express or implied, whatsoever, and no reliance shall be placed on the truth, accuracy, completeness, fairness and reasonableness of the contents of this presentation. This presentation may not be all inclusive and may not contain all of the information that you may consider material. Any liability in respect of the contents of, or any omission from, this presentation is expressly excluded.

Materials and information provided in this presentation may contain 'forward-looking statements'. These statements are based on current expectations, forecasts and assumptions that are subject to risks and uncertainties which could cause actual outcomes and results to differ materially from these statements.

Such statements may be subject to a number of risks, uncertainties and other important factors, such as but not limited to (a) competitive pressures; (b) legislative and regulatory developments; (c) global, macroeconomic and political trends; (d) fluctuations in currency exchange rates and general Financial market conditions; (e) delay or inability in obtaining approvals from authorities; (f) technical developments; (g) litigation; (h) adverse publicity and news coverage, which could cause actual developments and results to differ materially from the statements made in this presentation.

The Company undertakes no obligation to update or revise any forward-looking statements whether as a result of new information, future events or otherwise.

Index

ACC at a Glance

Strategic Priorities

Economy & Sector Update

Performance Review





ACC at a Glance

Pioneers in Nation Building

Over eighty-five years of contribution towards India's progress

Setting new benchmarks with Sustainability Commitment

Driving excellence through innovation and digitalisation

Part of the global building products conglomerate Holcim

Vision

To be one of the most respected companies in India; recognised for challenging conventions and delivering on our promises

Purpose

To be a driving force in creating a confident future for our people, our customers, our shareholders and our nation

A brand that creates sustainable value for all stakeholders

34.5 MTPA

Installed Cement Capacity

Creating Value through Sustainability, Innovation and Inclusivity



Operational

17 Cement Plants

78 Ready Mix Concrete Plants

470 Warehouses



Sustainability

58% Clinker Factor

>90% Share of Blended Cement

7% Thermal Substitution Rate



Social

>5,00,000 Lives Touched


~6,000 Employees

>56,000 Channel Partners

Awards and Accolades














Strategic Priorities

Accelerating Growth

Leading in Sustainability & Innovation

Delivering Superior Performance







Capacity Expansion







Sindri Brownfield Grinding Unit

Commissioned 1.4 MTPA grinding unit within a record time of 9 months

Ametha Greenfield Integrated Unit

Project implementation on track

- 2.7 MTPA Clinker
- 1.0 MTPA Cement
- 16.3 MW WHRS

Tikaria Brownfield Grinding Unit

Project implementation ahead of schedule

• 1.6 MTPA Cement

Salai Banwa Greenfield **Grinding Unit**

Project implementation on track

• 2.2 MTPA Cement

Product Portfolio Expansion







Premium Products

Concrete+ Xtra Strong Higher strength

F2R Superfast Enables robust construction in quick time

Gold Water Shield India's first water-repellent cement

Green Products

Green Building Products High strength cement bricks and light weight & high strength blocks

ECOPact Concrete with at least 30% CO₂ reduction meeting sustainable construction needs

Ready Mix Concrete









Strong Demand Outlook

- Low penetration
- Rapid urbanisation
- Focus on Infrastructure development

ACC Well Positioned

- 78 plants across India
- Industry leading products
- Strong brand equity
- Wide network

Growth Ambition

- Strong expansion plans
- Portfolio of valued added services
- Scale up of global products

Green Products

- Further scale-up of **ECOPact**
- Focus on expanding green concrete solutions

Solutions & Products

LeakBlock range of waterproofing solutions Integral waterproofing compound for concrete and plaster with advanced polymer technology

Xtra Strong Tile Adhesive

- Ready to use adhesive made with a special formula to fix floor tiles
- A polymer modified white cement based cementitious adhesive designed to fix marbles, stones and tiles with long-lasting strength

LeakBlock Waterproof Plaster


A ready-to-use cementitious waterproof mortar designed to meet all your internal and external plastering work needs

Admixtures range of products

Enhances usability and strength of Ready mix concrete



Continue to Strengthen Brand









Atoot Bandhan

LBnW (Leave Behind no Waste)

Saliency with BCCI partnership

Houses of Tomorrow

Sustainability

Expanding Digital, ACCHELP.in

Premiumisation

Green Cement & Concrete





Net Zero Future

First Indian Cement Company to Sign Net Zero Pledge with Science based Targets



ACC has become the **first and only** Indian cement company to sign the **Business Ambition for 1.5°C** along with Science Based Targets.





ACC has committed to reduce


- Scope 1 GHG emissions **21.3%** per ton of cementitious material by 2030 from a 2018 base year and
- Scope 2 GHG emissions **48.4%** per ton of cementitious material within the same timeframe.

The target boundary includes biogenic emissions and removals from bioenergy feedstocks

Industry Recognition



Bubble Barrier Technology – Initiative towards cleaner Rivers





Building cleaner India

Non-invasive technology through bubble curtains generated by perforated tubes placed at the bottom of the water bodies, powered through solar energy

First pilot project on Mantola Canal, Agra City in 2021

500 Tons

of Plastic Waste Leakage prevented from entering Yamuna River

Leave Behind No Waste #LBnW - for a Cleaner Tomorrow





Brand campaign launched in India vs New Zealand test series

Collection and responsible disposition of plastic waste through coprocessing plants

2 Tons per day

Single Use plastic disposed during the India vs New Zealand test match

Green Energy for a Greener Tomorrow









WHRS Projects

Renewables

Geocycle Initiatives

- Journey of increasing share of green power remains on course
- Jamul, Kymore and Ametha projects on track
- Feasibility Study in progress for other plants to set up WHRS

- 82 MW of Solar energy capacity
- 19 MW of wind power
- Mix of On-site as well as Off-site facilities
- Expansion plans under study

- Single-use plastics management with Leave Behind No Waste, Zero Plastic, reuse of packaging material
- Solid Waste Management
- Waste processing facilities

Community Development



Sustainable Livelihood



Quality of Education



WASH (Water, Sanitation, Health & Hygiene)

40,000+ beneficiaries, connected through women federations, farmer producing organisation

25,000+ beneficiaries, digital literacy, online education/quality education


450,000+ beneficiaries, positively impacted through water conservation and sanitisation

Conservation of Natural Resources









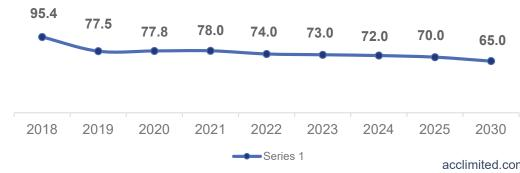


Target to achieve the Water Positivity Index of at least 5 times by 2030 Aim to further strengthen our "Positive Impact on Biodiversity" by 2030

Focused Action for biodiversity conservation

- Implementing BMP or WCP for enhancing Biodiversity and protecting wildlife
- Green Belt Development in and around premises
- Higher use of recycled water and rainwater harvesting

Freshwater Withdrawal in cement (Litre/Ton of Cementitous matreial)



SD 2030 Plan - Commitment for a Better Tomorrow

Our sustainability strategy is led by our Sustainable Development (SD) 2030 Plan and aligned with Holcim





Climate and energy

Circular economy





Target 2030

Net specific CO₂ emissions

400 kg /t of cementitious materials

Use

30 million tons

of waste derived resources per year

Water Positive Index

(number of times)

3.5 million
Number of new

beneficiaries

Performance 2021

Net specific CO₂ emissions

488 kg /t of cementitious materials

Consumed

10 million tons

of waste derived resources

>1

(number of times)

Touched

0.50 million

people through community development projects

SDGs impacted



































Delivering Superior Performance

Delivering Superior Performance

People - Pillars of Performance








Talent & Succession **Diversity & Inclusion**

Learning for Growth

Performance Culture

Delivering Superior Performance

Digitalization – Enabler of Performance





- Data & Analytics Infrastructure:
 TIS, PACT, EDGE AI
- Advanced Data Analytics
- Digital Eye: Video analytics
- Mines of Tomorrow



Logistics & Sourcing

- Transport Analytics Center
- Fleet Management
- E-Tendering, reverse auction tool and supplier platform
- Leveraging BlueYonder



Commercial

- Dealer Connect
- Concrete Direct for RMX
- Revenue Management
- Sales Force Automation
- Unified CRM

Delivering Superior Performance

Project Parvat – Delivering Cost Efficiency













Manufacturing Excellence

- Improvement in Clinker Factor
- Energy efficiency improvement
- Improving TSR through Geocycle initiatives
- Fuel flexibility

Logistics Excellence

- Improvement in Direct dispatch
- Warehouse footprint optimisation
- Network Optimization MSA
- Transport Analytics Center

Commercial Excellence

- Revenue & margin management
- Driving premiumisation
- Higher share of blended cement
- Enabling digitisation of Channel & Field force

MSA - Master Supply Agreement; TSR - Thermal Substitution Rate

Delivering Superior Performance – Year 2021

Another year of strong performance

28.9 MT

Cement Sales Volume

13% YoY (**1**)

2.81 Mio m³

RMX Sales Volume

24% YoY

₹ 15,814 CRS

Net Sales

17% YoY (1)

₹ 2,998 crs

EBITDA

27% YoY

15.2 %

Op. EBIT Margin


250 bps YoY 🖍





Economy & Sector Update

Global sustainability trends









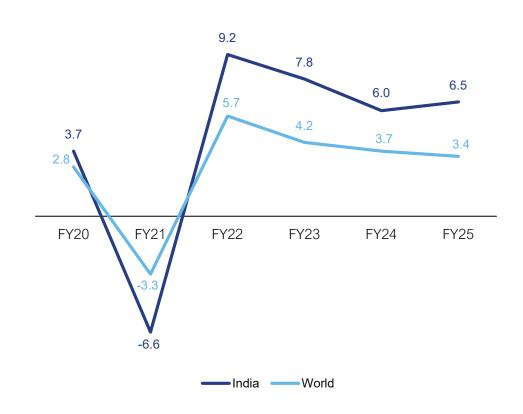
Decarbonisation to rise across industry, transport and buildings segments, supported by innovative technologies Customer awareness and activism pushing the environment, social and governance (ESG) agenda

Digital tools to shape the evolution of sustainable processes leading to reduction of CO₂ emissions

Design for environment and supply chain sustainability to include an emphasis on the Scope 3 decarbonisation strategy Sustainability as a service emerging as a strong business model to drive behavioural change and providing purposedriven outcomes for customers

Macro-Economy Outlook

- GDP growth estimated at 9.2% for fiscal 2022 (Apr'21 to Mar'22)
- In fiscal 2023, growth to be more broad-based with rapid progress in vaccination
 - Real GDP growth in fiscal 2023 estimated at 7.8% (CRISIL)
 - Government investment to continue to largely support growth
- Inflation projected at 5.5% for FY22, expected to remain elevated 5.2% for FY23
- Fiscal deficit projected at 6.9% of GDP in fiscal 2022; Medium term target of 4.5% of GDP by fiscal 2026, remains intact
 - Fiscal deficit driven by higher socio-economic welfare expenditure
 - Fiscal deficit for fiscal 2023 projected at 6.4%
 - Government committed to broad path of fiscal consolidation



Note: FY23 onwards are forecasts

Source: S&P Global (December 2021), Global outlook is for calendar year (FY21= 2020 for World), National Statistics Office for revised estimated of GDP for FY 20 and FY 21; CRISIL

Sectoral Outlook









Infrastructure



- Housing
- Continuation of budget allocation towards PMAY scheme (Urban and Rural) in FY23
- Modernisation of building bye-laws & implementation of Town Planning Schemes positive for urban housing
- Promising Rabi 2022 crop outlook, to positively impact rural demand

- Increase of 11% in budgetary support for core infrastructure
- To construct 25000 kms highways & roads in FY23, Focus on logistics infrastructure with 4 multimodal parks
- PM Gati Shakti enabling private investment in infrastructure

- Demand for warehousing space to increase sharply on the back of e-commerce boom
- Infrastructure status granted to data centers & energy storage systems, will accelerate investments
- Continuation of Production-linked incentives (PLI) to augur well in promoting private capex



Performance Review

Performance Highlights – Q4 2021

Profitability impacted due to all time high fuel cost

7.49 MT

Cement Sales Volume

-3% YoY **₩**

0.73 Mio m³

RMX Sales Volume

-1% YoY **(**₩)

₹ 4,137 CRS

Net Sales

2% YoY 🔨

₹ 556 CRS

EBITDA

-3% YoY **∀**

9.6%

Op. EBIT Margin

-60 bps YoY ₩



₹ 281 CRS

Profit After Tax

-40% YoY (₩)

Performance Highlights – Year 2021

Another year of strong performance

28.9 MT

Cement Sales Volume

13% YoY

2.81 Mio m³
RMX Sales Volume
24% YoY

₹ 15,814 CRS

Net Sales

17% YoY (1)

₹ 2,998 CRS

EBITDA

27% YoY (A)

15.2%

Op. EBIT Margin

250 bps YoY (1)

₹ 1,863 CRS

Profit After Tax

30% YoY ♠

Financial Results - Consolidated

Particulars	Q4			Year		
(₹ Crore)	2020	2021	Change	2020	2021	Change
Net Sales	4,066	4,137	2%	13,487	15,814	17%
EBITDA#	572	556	-3%	2,355	2,998	27%
EBITDA Margin (%)	14.1	13.4	-70 bps	17.5	19.0	150 bps
Op. EBIT #	414	396	-4%	1,716	2,397	40%
Op. EBIT Margin (%)	10.2	9.6	-60 bps	12.7	15.2	250 bps
Profit After Tax (PAT)	472	281	-40%	1,430	1,863	30%
EPS (₹/share)	25.2	15.0	-40%	76.2	99.2	30%

[#]Including charge of ₹129 Cr in Q4'20 & Full Year 2020

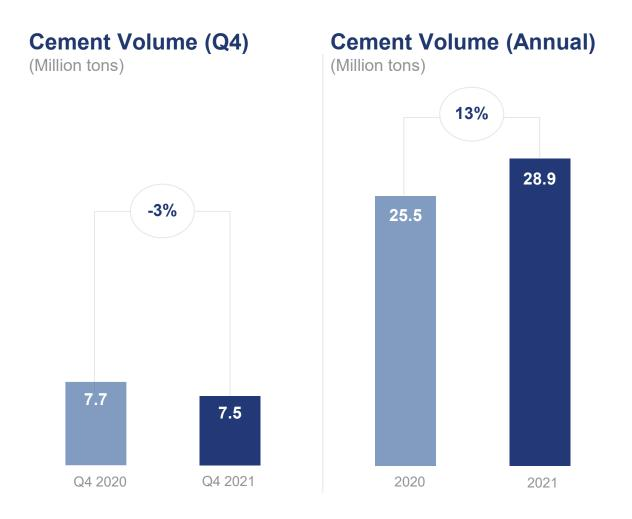
Income Statement – Cement Business

Particulars	Q4			Year		
(₹/ Ton)	2020	2021	Change	2020	2021	Change
Sales Revenue	4,881	5,033	152	4,834	5,025	191
Other Operating Income	99	113	14	112	113	1
Total Operating Income	4,981	5,146	166	4,946	5,138	192
Cost of Materials Consumed	492	457	-35	462	510	48
Power & Fuel Cost	961	1,216	255	978	1,138	160
Freight & Forwarding Cost	1,265	1,205	-60	1,270	1,257	-13
Employee Cost	298	244	-54	294	261	-33
Change In Inventory	148	285	137	54	-59	-114
Other Expenses	896	703	-193	747	731	-16
Total Expenses#	4,318	4,460	141	4,071	4,150	79
EBITDA	662	687	25	875	988	113

#Includes purchase of traded Cement acclimited.com | 37

Performance Analysis - Sales Volume

Full year growth of 13% despite muted Q4





Performance Analysis – Net Selling Price

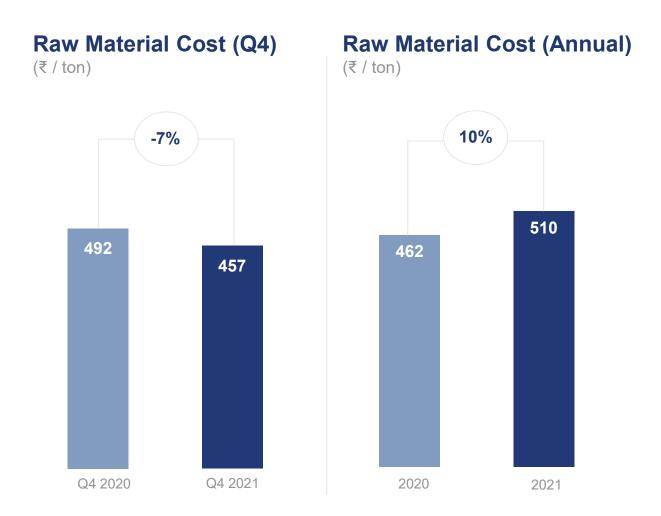
Better price realisation supported by margin levers





Performance Analysis – Cost of Materials Consumed

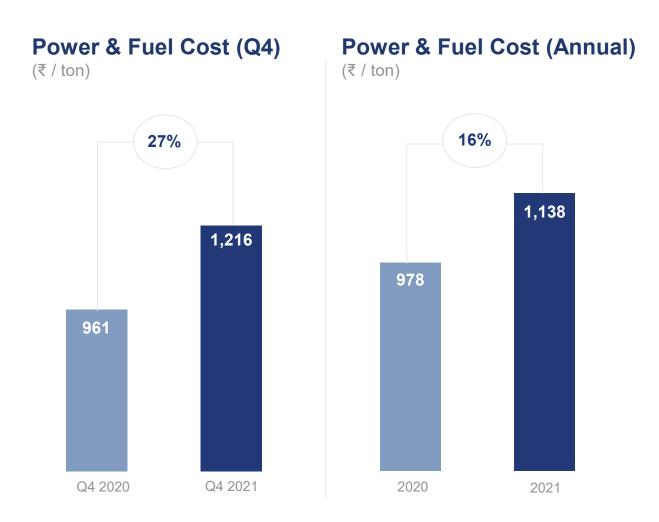
Q4 cost reduction driven by Project Parvat





Performance Analysis – Power & Fuel Cost

Significantly impacted by surge in fuel prices





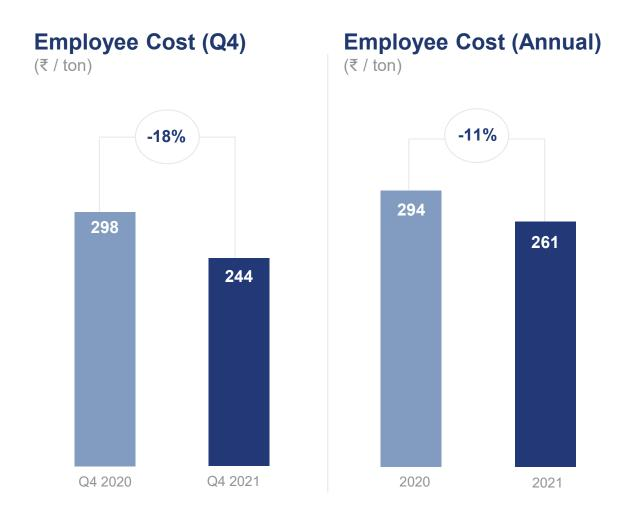
Performance Analysis – Freight & Forwarding Cost

Leveraging MSA and Network Optimisation help mitigate inflationary headwinds





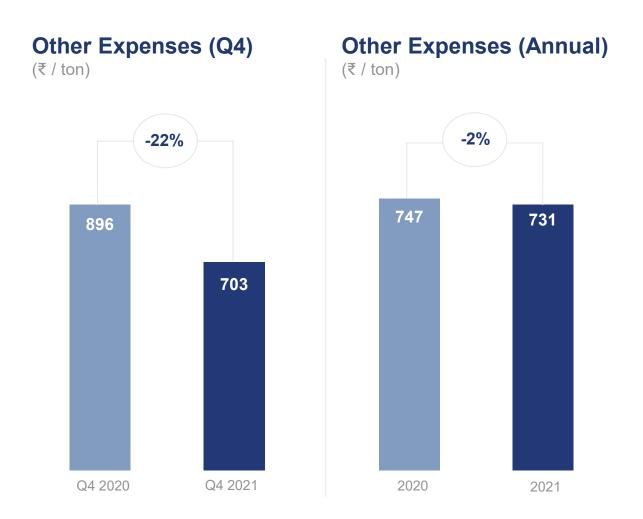
Performance Analysis – Employee Cost





Performance Analysis – Other Expenses

Stricter control on fixed cost and SG&A









Registered Office

Cement House, 121, Maharshi Karve Road, Mumbai – 400 020





